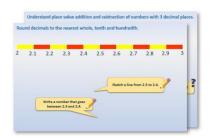
Year 4: Week 2, Day 3


Finding change

Each day covers one maths topic. It should take you about 1 hour or just a little more.


1. Start by reading through the **Learning Reminders**. They come from our *PowerPoint* slides.



Tackle the questions on the Practice Sheet.
 There might be a choice of either Mild (easier) or Hot (harder)!
 Check the answers.




3. Finding it tricky? That's OK... have a go with a grown-up at A Bit Stuck?

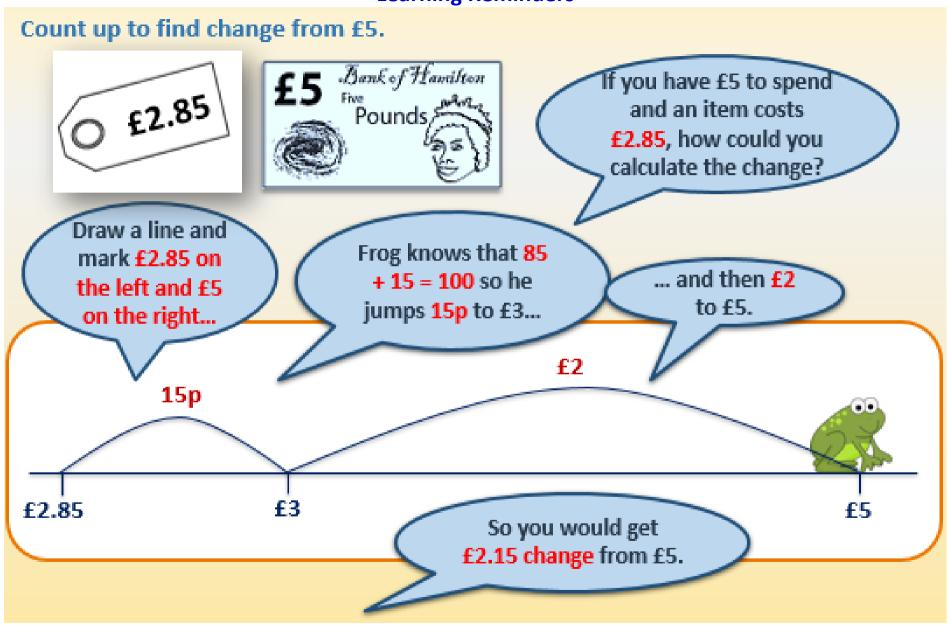


4. Have I mastered the topic? A few questions to **Check your understanding.**

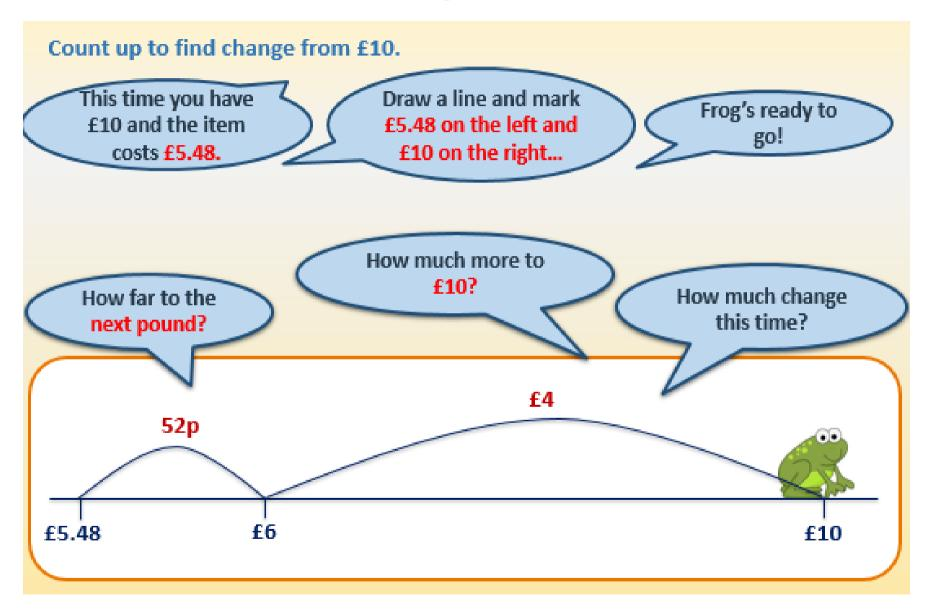
Fold the page to hide the answers!



Learning Reminders



Learning Reminders



Practice Sheet Mild Finding change




Find the change from £5 for each of these six prices.

Challenge

I spend £2.42. Do I have enough money left to buy a notebook?

© Hamilton Trust

Practice Sheet Hot Finding change



Find the change from £10 for each of these six prices.

Challenge

I use a £20 note and buy an item for £10.13. My change is £9.87 which has consecutive digits 9, 8, 7. Can you find other prices where my change from £20 would be a number with consecutive digits?

© Hamilton Trust

Practice Sheet Answers

Finding change (mild)

Colouring pencils: £5.00 - £3.79 = £1.21 Pad of paper: £5.00 - £2.68 = £2.32 Ticket 1: £5.00 - £2.85 = £2.15 Ticket 2: £5.00 - £3.39 = £1.61 Ticket 3: £5.00 - £1.78 = £3.22

Challenge

No. Spending £2.42 only leaves you £2.58, which is not enough for a notebook that costs £2.68.

Finding change (hot)

Ticket 4: £5.00 - £2.22 = £2.78

Paint set: £10.00 - £7.79 = £2.21 Brushes: £10.00 - £5.85 = £4.15 Ticket 1: £10.00 - £6.69 = £3.31 Ticket 2: £10.00 - £8.29 = £1.71 Ticket 3: £10.00 - £7.56 = £2.44 Ticket 4: £10.00 - £5.34 = £4.66

Challenge

£20 - £18.77 = £1.23	£20 - £17.66 = £2.34	£20 - £16.55 = £3.45
£20 - £15.44 = £4.56	£20 - £14.33 = £5.67	£20 - £13.22 = £6.78
£20 - £12.11 = £7.89	£20 - £16.79 = £3.21	£20 - £15.68 = £4.32
£20 - £14.57 = £5.43	£20 - £13.46 = £6.54	£20 - £12.35 = £7.65
£20 - £11.24 = £8.76	£20 - £10.13 = £9.87	£20 - £17.90 = £2.10
£20 - £7.66 - £12.34		

A Bit Stuck?

Winter warmers

Work in pairs

Things you will need:

A pencil



What to do:

- Take it in turns to choose a hat or a beanie from the web page.
- Use Frog to find the change from £5.
- How many hats can you buy before you run out of time?



0	
0	
0	
	£4.49 £4.50 £5
	£5 - £4.49 =

S-t-r-e-t-c-h:


Choose two hats and find the change from £10.

Learning outcomes:

- I can use Frog to find the change from £5 (answers less than £1).
- I am beginning to use Frog to find the change from £10.

© Hamilton Trust

Hamilton Education go outdoors



Winter hats

Wrap up and keep warm this winter with our latest range of winter hats.



Red pom-pom beanie

£4.49

Add to basket



Techno pattern double pom-pom beanie

£4.25

Add to basket



Orange plain knit beanie

£4.85

Add to basket



Grey pom-pom beanie

£4.37

Add to basket



Khkai Aran knit beanie

£4.63

Add to basket



Aztec knit beanie

£4.59


Add to basket



Purple zig-zag striped beanie

£4.75

Add to basket



Pale blue fluffy pom-pom beanie


£4.46

Add to basket

Check your understanding Questions

Tim buys a DVD. Frog finds the change from £10, saying it is £3.46. How much was the DVD?

Complete each diagram.




£10		
£3.58		

Fold here to hide answers

Check your understanding Answers

Tim buys a DVD. Frog finds the change from £10, saying it is £3.46. How much was the DVD? £6.54. Frog jumps 4p, 50p and £6 from £3.46 – some may be able to use complements to 100 and combine the first 2 jumps.

Complete each diagram.



£5	
£2.73	£2.27

£10	
£3.58	£6.42